

CURRENT MONITORING RELAY FOR SINGLE-PHASE SYSTEM, AC/DC MINIMUM OR MAXIMUM CURRENT CONTROL, 5A OR 16A



			3333
			Current
Product designation			monitoring relays
Product type designation			PMA30
General characteristics			
			AC/DC minimum
			or maximum
Description			current
			monitoring relay
			Single-phase and
Type of system			three-phase
Power supply			
Auxiliary supply voltage Us			24240VAC/DC
Operating voltage range			0.851.1 Us
Rated frequency		Hz	50/60 ±5%
Power consumption Max		VA	3.2
Power dissipation Max		W	1.6
Control circut		**	1.0
Rated current (Ie)		Α	5 or 16
rated eartern (10)			5le for 1s - 160A
Overload capacity			for 10ms -
O vorticua supusity			Constant 16A
			Direct or by
Connection			current
			transformer
			แลเเงเบเเเตเ
Current set-point (% le)			transionnei
Current set-point (% le)	Max	%	
	Max	% S	5100
Tripping delay	Max	S	5100 0.130
Tripping delay Resetting hysteresis	Max	s %	5100 0.130 150
Tripping delay Resetting hysteresis Inhibition time	Max	S	5100 0.130 150 160
Tripping delay Resetting hysteresis	Max	s %	5100 0.130 150 160 Automatic or
Tripping delay Resetting hysteresis Inhibition time Type of reset	Max	s %	5100 0.130 150 160 Automatic or manual
Tripping delay Resetting hysteresis Inhibition time	Max	s %	5100 0.130 150 160 Automatic or manual Resetting /
Tripping delay Resetting hysteresis Inhibition time Type of reset External input	Max	s % s	5100 0.130 150 160 Automatic or manual Resetting / Inhibition
Tripping delay Resetting hysteresis Inhibition time Type of reset	Max	s %	5100 0.130 150 160 Automatic or manual Resetting / Inhibition ±1 (with constant
Tripping delay Resetting hysteresis Inhibition time Type of reset External input Repeat accuracy	Max	s % s	5100 0.130 150 160 Automatic or manual Resetting / Inhibition
Tripping delay Resetting hysteresis Inhibition time Type of reset External input	Max	s % s	5100 0.130 150 160 Automatic or manual Resetting / Inhibition ±1 (with constant
Tripping delay Resetting hysteresis Inhibition time Type of reset External input Repeat accuracy Relay outputs	Max	\$ % \$	5100 0.130 150 160 Automatic or manual Resetting / Inhibition ±1 (with constant parameters)
Tripping delay Resetting hysteresis Inhibition time Type of reset External input Repeat accuracy Relay outputs Number of relays	Max	\$ % \$	5100 0.130 150 160 Automatic or manual Resetting / Inhibition ±1 (with constant parameters) 1 Normally
Tripping delay Resetting hysteresis Inhibition time Type of reset External input Repeat accuracy Relay outputs	Max	\$ % \$	5100 0.130 150 160 Automatic or manual Resetting / Inhibition ±1 (with constant parameters)
Tripping delay Resetting hysteresis Inhibition time Type of reset External input Repeat accuracy Relay outputs Number of relays	Max	\$ % \$	5100 0.130 150 160 Automatic or manual Resetting / Inhibition ±1 (with constant parameters) 1 Normally energised / De-
Tripping delay Resetting hysteresis Inhibition time Type of reset External input Repeat accuracy Relay outputs Number of relays Relay state	Max	\$ % \$	5100 0.130 150 160 Automatic or manual Resetting / Inhibition ±1 (with constant parameters) 1 Normally energised / Deenergised
Tripping delay Resetting hysteresis Inhibition time Type of reset External input Repeat accuracy Relay outputs Number of relays	Max	\$ % \$	5100 0.130 150 160 Automatic or manual Resetting / Inhibition ±1 (with constant parameters) 1 Normally energised / Deenergised (selectable)
Tripping delay Resetting hysteresis Inhibition time Type of reset External input Repeat accuracy Relay outputs Number of relays Relay state	Max	\$ % \$	5100 0.130 150 160 Automatic or manual Resetting / Inhibition ±1 (with constant parameters) 1 Normally energised / Deenergised (selectable) 1 changeover
Tripping delay Resetting hysteresis Inhibition time Type of reset External input Repeat accuracy Relay outputs Number of relays Relay state Contact arrangement	Max	\$ % \$ % Nr.	5100 0.130 150 160 Automatic or manual Resetting / Inhibition ±1 (with constant parameters) 1 Normally energised / Deenergised (selectable) 1 changeover SPDT
Tripping delay Resetting hysteresis Inhibition time Type of reset External input Repeat accuracy Relay outputs Number of relays Relay state Contact arrangement Rated operational voltage AC (IEC)	Max	s % s	5100 0.130 150 160 Automatic or manual Resetting / Inhibition ±1 (with constant parameters) 1 Normally energised / Deenergised (selectable) 1 changeover SPDT 250

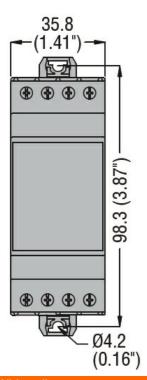
ENERGY AND AUTOMATION

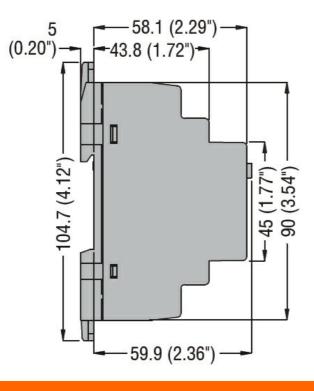
CURRENT MONITORING RELAY FOR SINGLE-PHASE SYSTEM, AC/DC MINIMUM OR MAXIMUM CURRENT CONTROL, 5A OR 16A

UL/CSA and IEC/EN 6	60947-5-1 designation			B300
Electrical life (with rate	ed load)		cycles	100000
Mechanical life			cycles	30000000
Functions				
Modular version				2U
Maximum AC/DC curre				No
Minimum or maximum				Yes
Minimum and maximul	m AC/DC current			No
Indications Indication				1 green LED for power on / inhibition and 1 red LED for tripping
Connections				mppm.g
Tightening torque for to	erminals			
		max	Nm	0.8
		max	lbin	7
Conductor cross secti	on			
	AWG/Kcmil			
		min	AWG	24
		Max	AWG	12
	IEC			0.0
		min Max	mm² mm²	0.2 4
Insulations		IVIAX	111111	4
Rated insulation voltage	ne Ui		V	415
Rated impulse withsta			kV	4
Operating frequency w	•		kV	2.5
Ambient conditions	ű			
Temperature				
	Operating temperature			
		min	°C	-20
		max	°C	+60
	Storage temperature			
		min	°C	-30
Housing		max	°C	+80
Housing Execution (n° of modu	ules)			2
Material	,			Self-extinguishing
				polyamide Modular DIN
Mounting				43880 housing
IEC degree of protect	ion			IP40 on front; IP20 at terminals
Dimensions (W x H x I	D)		mm	35.8 x 104.7 x 64.9
Weight			g	121
Dimensions [mm (in)]				

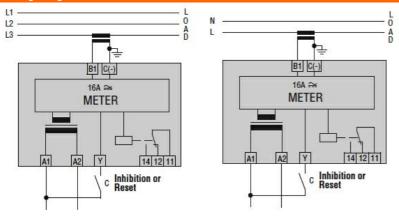
ENERGY AND AUTOMATION

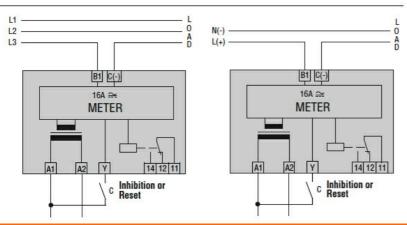
CURRENT MONITORING RELAY FOR SINGLE-PHASE SYSTEM, AC/DC MINIMUM OR MAXIMUM CURRENT CONTROL, 5A OR 16A





Wiring diagrams





Certifications and compliance

Compliance

CSA C22.2 n° 14

IEC/EN 60255-5

IEC/EN 61000-6-2

IEC/EN 61000-6-3



PMA30240

CURRENT MONITORING RELAY FOR SINGLE-PHASE SYSTEM, AC/DC MINIMUM OR MAXIMUM CURRENT CONTROL, 5A OR 16A

	UL 508	
Certificates		
	cULus	
	EAC	
ETIM classification	on	
ETIM 8.0		EC001440 - Current monitoring relay